

# Kotak Global Innovation Fund of Fund

Invest in global innovators\*



# NFO starts on 8<sup>th</sup> July 2021 and ends on 22<sup>nd</sup> July 2021

\*Kotak Global Innovation Fund Of Fund will invest in units of Wellington Global Innovation Fund or any other similar overseas mutual fund schemes/ETFs. The Wellington Global Innovation Fund managed by Wellington Management, and the companies mentioned here are forming part of its portfolio as of 31<sup>st</sup> May 2021. The portfolio construction is the purview of the fund manager and may change from time to time. Past Performance may or may not sustain in future.

# What Fits in Global Innovation?



# Companies that control their own destiny

- Driving growth through innovation, or
- Having exposure to key secular trends

# Innovation can be found in:

 Novel processes, new technologies, new products, or a business model change that allow a company to capture a disproportionate share of its industry

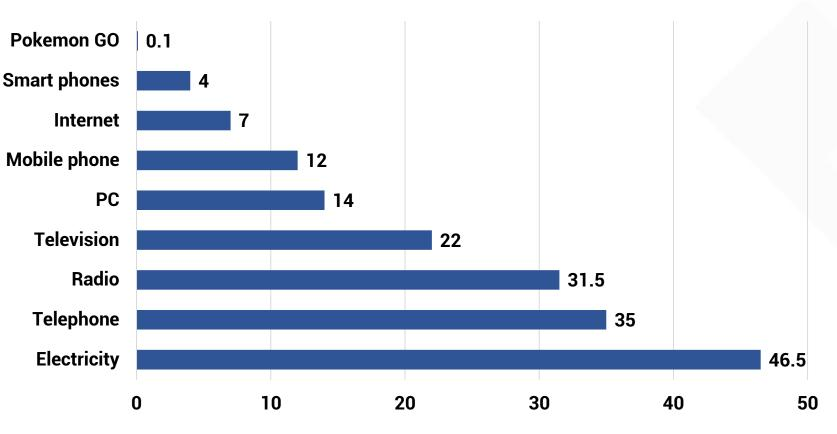
Innovation is not just about healthcare and information technology but can be found broadly across many sectors, creating opportunities to invest in both innovators and beneficiaries of innovation.

# **Global Innovation** Disruption isn't New - However the Pace of Change is Accelerating





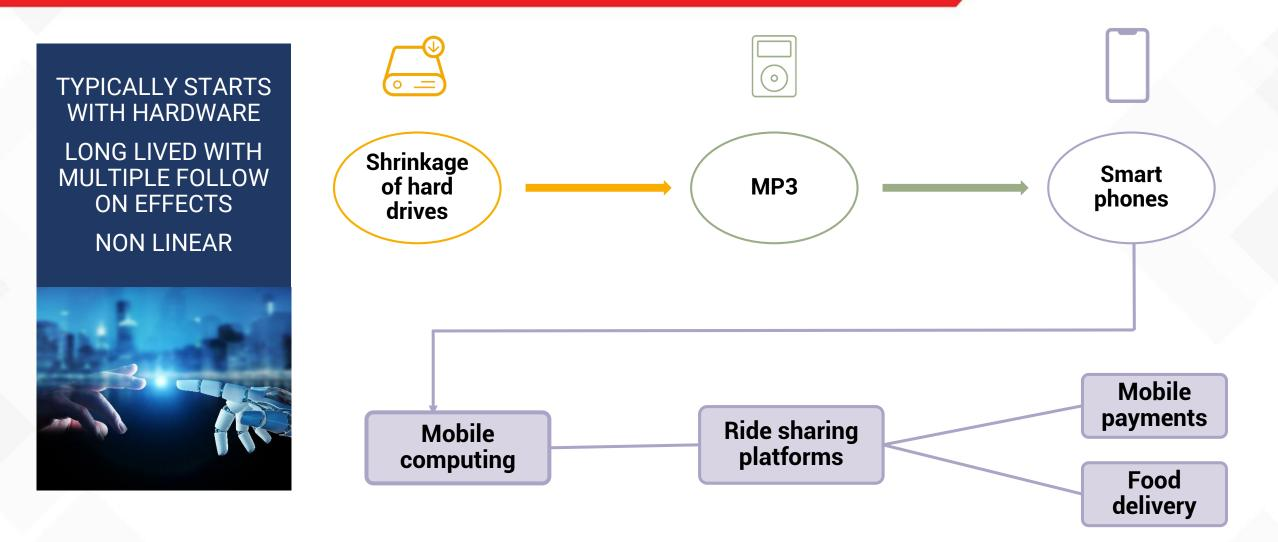
**Technology Adoption Rates** 



*#years it took to reach the first 50 million users/subscribers* 

# **Global Innovation** *Disruption in Technology ~ Reducing Lifespan*

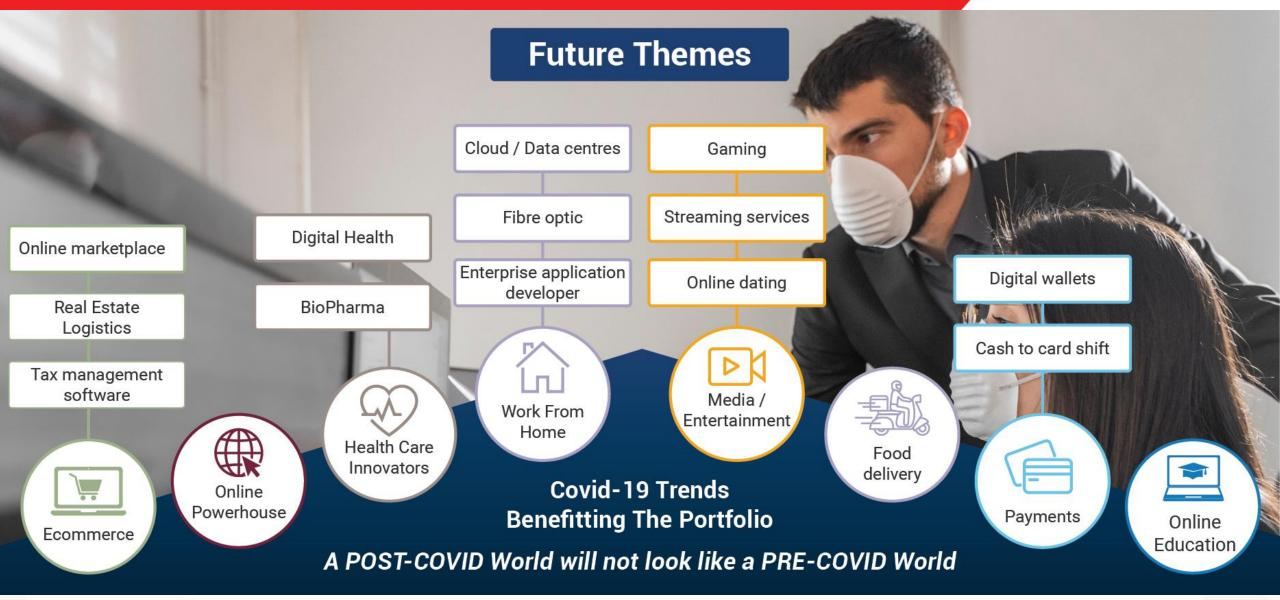




This is provided for illustrative purposes only and is not intended to constitute investment advice or a recommendation to buy or sell any security. Source: Internal analysis of the underlying fund

# Tomorrow's World Today - The New Normal



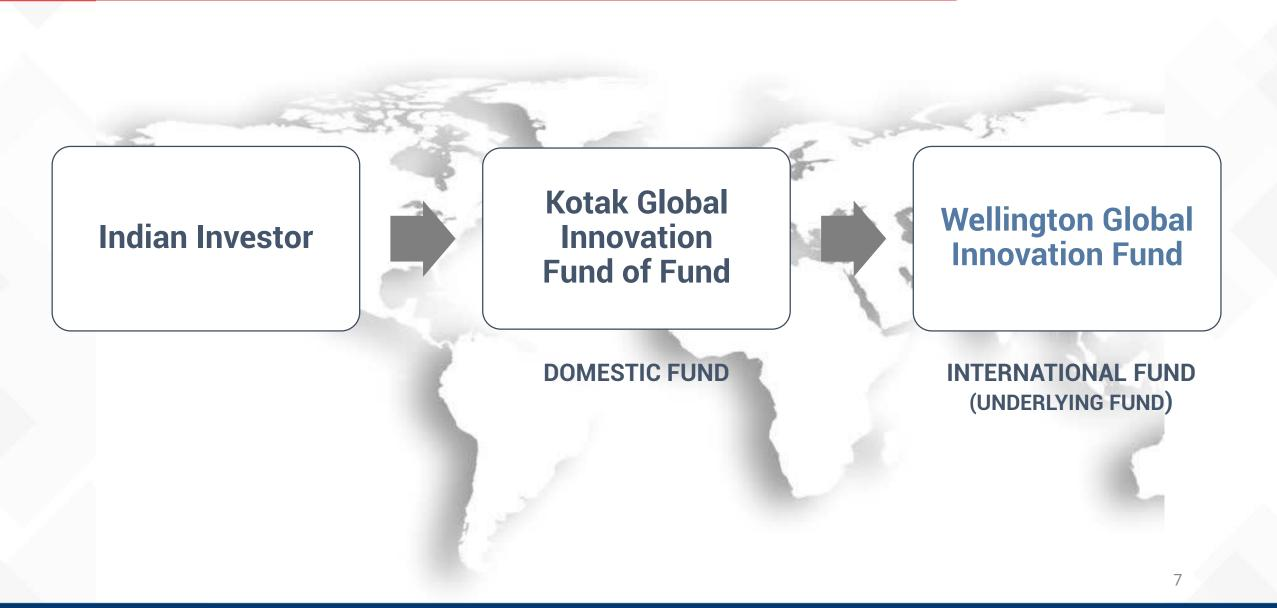




# Introducing... Kotak Global Innovation Fund of Fund

# **Fund Structure**







#### As on 31-March-2021. Source: Wellington Management

# The Case for Wellington Global Innovation Fund

We Believe Innovation is Critical to Unlocking the Opportunity and Long-term Outperformance



# **CASE FOR GLOBAL INNOVATION**

• We believe innovation and major trends can drive growth independent of the global cycle

# **GLOBAL INNOVATION STRATEGY**

- High conviction investment approach
- Long-term perspective
- Invests globally and across sectors
- All-cap with significant small- and mid-cap exposure
- Experienced portfolio management team
- Deep understanding of innovative and disruptive growth cycles and technology-driven disruption

# **KEY DIFFERENTIATORS**

- · Long-term focused and invested across geography, industry, size, innovation
- Wellington Management expertise across geography and industry, from private to public

The characteristics presented are sought during the portfolio management process. Actual experience may not reflect all of these characteristics, or may be outside of stated ranges. Source: Internal analysis of the underlying fund

# **Investment Process**



Idea generation		Fundamental analysis	
<ul><li>Focus on</li><li>Drivers of innovation</li><li>Beneficiaries of innovation and trend</li></ul>		<ul> <li>Trend</li> <li>Innovation</li> <li>Barriers to entry</li> <li>Risks</li> </ul>	
	Innovati Port	on Global on Fund folio stocks	
Valuation		Por	tfolio construction
<ul> <li>Long time horizon</li> <li>Market size, share potential and long- term margin outlook</li> <li>Relative P/E</li> </ul>		<ul> <li>Position size determined by conviction relative to contribution to risk;</li> <li>Country/sector/theme positioning monitored</li> </ul>	

The characteristics presented are sought during the portfolio management process and relate to the underlying fund – Wellington Global Innovation Fund. Actual experience may not reflect all of these characteristics, or may be outside of stated ranges. Source: Internal analysis of the underlying fund

# **Fundamental Analysis – TIBR<sup>1</sup> Framework**



#### **Bottom Up Stock Selection Basis TIBR Score**



#### TREND

- Secular and structural growth drivers
- Creating new markets versus disrupting existing markets
- Evaluate total size of the market opportunity as well as the duration, amongst other factors



#### INNOVATION

- Ability to "out-innovate" rivals
  - Differentiated
    - business model, IP or processes
  - Quality of management
- Industry capacity for change



#### **BARRIERS**

- Industry analysis
- Competitive landscape
- Sustainability of
- competitive advantage: IP, technical expertise, brand, and scale





#### **RISKS**

- Risk to trend
- Risk of being disrupted
- Company specific versus exogenous risks
- Likelihood of positive/ negative outcome
- ESG considerations

#### 'Trend, innovation, barriers, and risk. The framework provided pertains to the underlying fund – Wellington Global Innovation Fund. Source: Internal analysis of the underlying fund

# **ESG Integration** *Why is ESG Important for Innovation Investing?*





ESG factors meaningfully influence industry structures (Trends & Risks)



ESG factors have a direct impact on how our managements think about optimizing long-term value (Innovation & Barriers)



ESG factors help to assess management quality which is key to durability of business (Innovation)



ESG factors are a source of information of capital allocation policy **(Innovation)** 

# ✓ In-house proprietary research model for evaluating ESG ✓ When identifying and assessing companies, ESG factors often drive the TIBR scores

The views / information provided relate to the underlying fund – Wellington Global Innovation Fund. Whilst ESG factors are a consideration when determining allocations to individual companies, they will not necessarily result in the exclusion of an issuer or security from the investment universe. Source: Internal analysis of the underlying fund

# **Portfolio Construction and Risk Oversight**



#### **PORTFOLIO CONSTRUCTION**

- Position size
   10% maximum
- Industry and country weights Unconstrained
- Market cap All-cap

#### Cash Fully invested (Typically less than 5%)

- Style Growth bias
- Turnover Low to moderate
- Number of equity holdings Typically 40 – 70
- ESG Framework

#### **RISK OVERSIGHT**

#### Portfolio management

- Understand what you own
- Proxy statement analysis
- Assess portfolio-level diversification
- ESG review

#### Product management

- Independent portfolio analysis
- Style consistency/factor risks/stress testing
- Capacity/business risks

#### Investments and risk management

- Research and insights on risk and market trends
- Independent Wellington Risk Advisory Council
- Develop new analytics/tools

#### Line management and senior management review groups

- Philosophy/process/performance/characteristics
- Resource assessment

#### Compliance

Active pre- and post-trade compliance monitoring

The views / information provided relate to the underlying fund – Wellington Global Innovation Fund. The characteristics presented are sought during the portfolio management process. Actual experience may not reflect all of these characteristics, or may be outside of stated ranges. Source: Internal analysis of the underlying fund

# **Global Innovation – Leveraging Firmwide Resources**



#### Portfolio Management Team



Michael MASDEA Portfolio Manager, Head of Investment Science, Partner 23 years of experience 12 years with Wellington Management



Brian BARBETTA Portfolio Manager, Partner 14 years of experience 8 years with Wellington Management



#### ✓ Portfolio managers are partners of the firm

- Alignment of the interests
- Wealth maximization focus

#### ✓ Equity Resources

- 125 Equity Portfolio Managers & Team Analysts
- 20 Global Equity Traders
- 21 years average professional experience

#### ✓ Global Industry Research

- 54 Global Industry Analysts
- Covering stocks across geographies and market cap ranges
- Approximately 4,100 companies
- ~ 90% of the MSCI ACWI Index

#### ✓ Sustainability Analysts

- 6 analysts
- 14 years average professional experience



# Global Innovation – Investment Examples

# Renewable Energy Company: A Potential Beneficiary of Innovation and Trend





Well positioned to potentially capitalize on the major shift to renewables with long term cost advantage and engineering, procurement and construction (EPC) expertise

#### ✓ Trend

- Secular tailwinds
- Solar is 1% of energy generation today, but 25% of incremental generation and forecast is it could be 80% in 15 years (source: IEA)

#### $\checkmark$ Innovation

 Highly innovative with the next generation technology of thin-film CdTe (Cadmium telluride) cells leading to long-term cost advantage (truly low cost, high efficiency)

#### ✓ Barriers

- Scale makes new entrants unlikely
- Competition more focused on crystalline and residential over thin film and commercial

#### ✓ Risks

- Capacity growth
- Varying global subsidies
- Governmental trade policies

The example shown is presented for illustrative purposes only and is not to be viewed as advice/recommendation/representative of actual holdings. Source: Internal analysis of the underlying fund

# Flying on the Wings of Digital Dining Disruption





#### ✓ Trend

- Food delivery
- Online ordering
- Shift to fast and casual dining

#### $\checkmark$ Innovation

- Asset light, digital sales
- Takeout experience
- Use of cloud CRM platform

#### ✓ Barriers

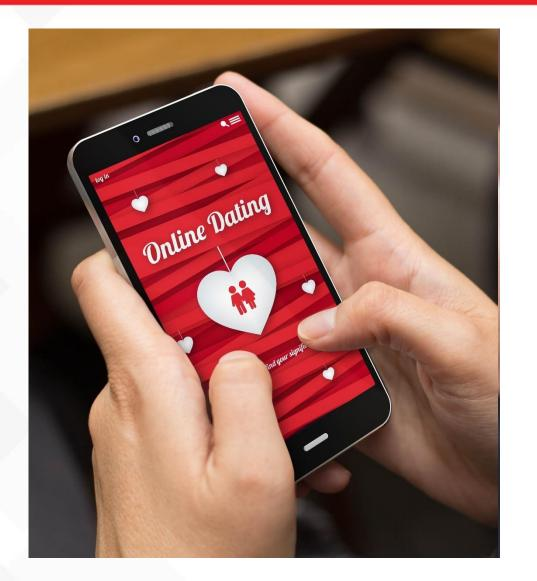
- Loyal customer base
- Differentiated business
- Strong brand sentiment

#### ✓ Risks

- Competition
- Execution of new initiatives

# **A Global Leader in Online Dating**





#### ✓ Trend

- Online dating taking share
- Mobile enables always on
- Digital safety

## ✓ Innovation

- Leader in most regions global
- Online virtual dating
- ✓ Barriers
  - Network effects
- ✓ Risks
  - Competition
  - Regulation

# **Ecommerce Giant of Latin America (LATAM)**





#### ✓ Trend

- Digital payments growth in LATAM
- Benefitting from the shift in e-commerce experience
- Permanent shift in consumer behavior

#### $\checkmark$ Innovation

- Broad array of payments assets
- Logistics platform that maintains delivery time commitments

#### ✓ Barriers

- Network effects, brand, and data advantages
- Scale; a wide array of products at competitive prices
- Resilient balance sheet
- Experienced management team


#### ✓ Risks

Competition

The example shown is presented for illustrative purposes only and is not to be viewed as advice/recommendation/representative of actual holdings. Source: Internal analysis of the underlying fund

# A Household Sports-brand Name – Driving Industry Innovation





### ✓ Trend

- Ecommerce strategy
- Direct to consumer shift

# ✓ Innovation

- Apparel innovation
- Better social media marketing

# ✓ Barriers

- Market leader in a large market
- Strong platform for continuous innovation

# ✓ Risks

Fast-moving consumer demands

# Leading Provider of Financing for Renewable Energy and Beyond





#### ✓ Trend

- Renewable energy
- Energy efficiency
- Sustainable infrastructure

## $\checkmark$ Innovation

- Increase resilience to climate change
- Innovative infrastructure investment

## ✓ Barriers

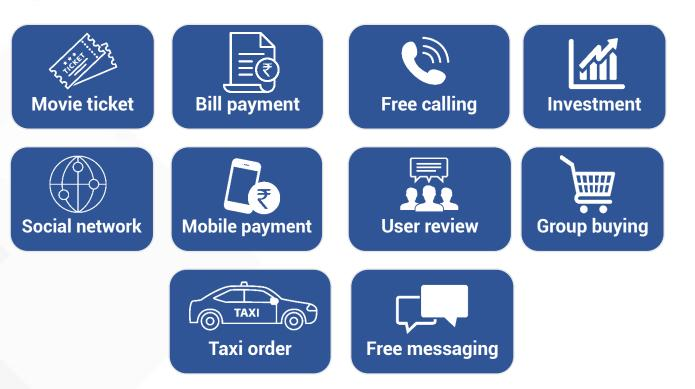
- Management experience
- Large and active pipeline

## ✓ Risks

- Increased competition
- Government involvement

# **Chinese Technology Company: A Driver of Innovation**





Leveraged to Significant Major Trends in Technology – the proliferation of mobile, shift to online consumption, gaming replacing passive media consumption, consumer experiences and machine learning

#### ✓ Trend

• Secular tailwinds from mobile penetration and consumption moving online

#### ✓ Innovation

- Highly innovative having built a market leading position in gaming, social networking, and emerging successful payments business
- ✓ Barriers
  - High barriers based on unparalleled network effects, data advantages and brand

#### ✓ Risks

• Operate in highly competitive markets with uncertain path to monetizing certain assets

The example shown is presented for illustrative purposes only and is not to be viewed as advice/recommendation/representative of actual holdings. Source: Internal analysis of the underlying fund

# Global Innovation – Sustainable Innovators and Secular Trends





#### Automotive evolution

- Electric vehicles/battery
- Autonomous driving
- Shifting supply chain



#### Connected world

- Mobile advertising
- On-demand media



Climate change

- Lending - Renewables



# Democratization of finance

- Digital banking/assets
- Smart beta investing
- Shift to fee-based



#### New retail - Blurring of offline and online



Consumer preferences

- Experience vs things



#### Artificial intelligence

- Machine learning - Automation



#### Health care innovation

- Immuno-Oncology/ rare diseases

- Bending the cost curve

# **Role in Overall Investor's Portfolio**





#### ✓ POTENTIAL RETURN ENHANCEMENT

Exposure to disruptive, innovative companies with structural growth opportunities



## ✓ A SOURCE OF GROWTH

We believe innovation can drive growth independent of the global cycle



#### ✓ DIVERSIFICATION / COMPLETION

Exposure to companies and secular themes that tend to be underrepresented in traditional strategies



# Fund Overview Portfolio and Performance

# **Wellington Global Innovation Fund Overview**

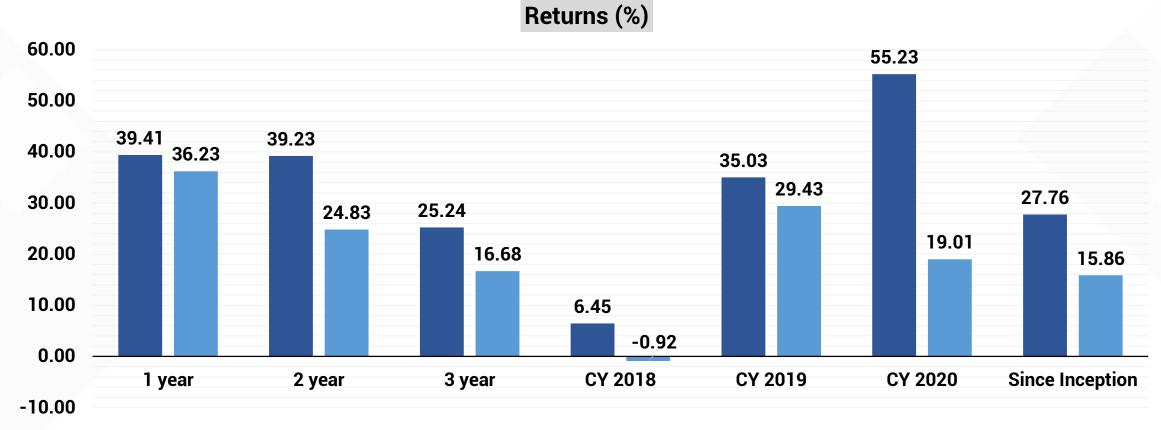


FUND DETAILS	Fund Inception	February 2017	
	Fund Assets	USD 413.0 million	
	Average Market Cap	USD 365.2 billion	
	Asset-Weighted Market Cap	USD 291.2 billion	
KEY INFORMATION	Domicile	Luxembourg	
	Regulatory Regime	UCITS	
	Dealing Frequency	Daily	
	ISIN	LU1547288214	
FUND CHARACTERISTICS	Beta (3 Yr)	1.07	
	Tracking Risk (3 Yr, Annualised)	8.3%	
	Churn Ratio of the Fund	Name turnover: 26.8%, Asset turnover: 60.8%	
	Liquidity Profile of the Fund	99% of the Fund could be liquidated within 4 days	
	Overlap with Nasdaq 100	34.1% of Global Innovation Fund	

Name Turnover Ratio measures the positions that are bought or sold in the portfolio while the Asset Turnover Ratio measures the positions that are bought, added, trimmed or sold. Data as of 31-May-2021. The views / information provided relate to the underlying fund – Wellington Global Innovation Fund. Past Performance may or may not be sustained in future. Source: Underlying Fund Wellington Global Innovation Fund Factsheet, Internal analysis of the underlying fund

# **Performance** Underlying Fund has Consistently Outperformed the Benchmark





#### Underlying Fund: Wellington Global Innovation Fund

Benchmark: MSCI All Country World Index TRI

Data is in INR. Returns as on 31-May-2021. Benchmark returns are reported as total returns net of withholding taxes. Underlying Fund returns are calculated by converting USD to INR using RBI reference rates. Performance of 2, 3 years and Since Inception are annualized. Fund Inception date February 16, 2017. The views / information / performance provided relate to the underlying fund – Wellington Global Innovation Fund and this should not be construed as the performance of Kotak Global Innovation Fund of Fund. The performance of Kotak Global Innovation Fund and this should not be construed as the performance of Kotak Global Innovation Fund of Fund. The performance of Kotak Global Innovation Fund and this should not be construed as the performance of by fund manager in the underlying fund, etc. Past Performance may or may not be sustained in future. Source: Wellington Management, MSCI

# **Portfolio – Top 10 Holdings**



Issuer Name	Country	Sector	Market Cap (~ USD Mn)	% Equity
Amazon.com Inc	United States	Consumer Discretionary	1,625,471	5.1
Alphabet Inc	United States	Communication Services	1,598,432	5.0
Facebook Inc	United States	Communication Services	932,102	4.1
Visa Inc	United States	Information Technology	501,332	4.0
AstraZeneca PLC	United Kingdom	Health Care	149,761	4.0
Prologis Inc	United States	Real Estate	87,172	3.4
UnitedHealth Group	United States	Health Care	388,730	3.3
China Gas Holdings	China	Utilities	20,904	2.8
Walt Disney Co	United States	Communication Services	195,815	2.8
Aptiv PLC	Ireland	Consumer Discretionary	40,683	2.6
Total of Top 10			37.1	

Disclaimer: Past Performance may or may not be sustained in future. The information provided relate to the underlying fund – Wellington Global Innovation Fund. 28 Source: Wellington Management – May 2021

# **Portfolio – Top 10 Small Caps Holdings**

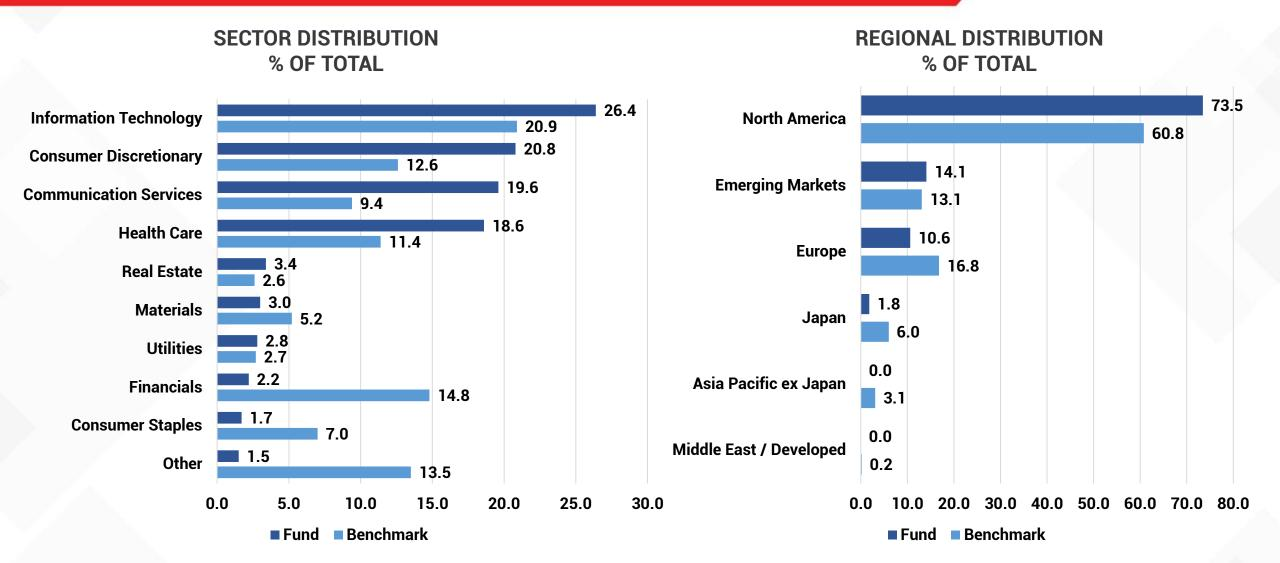


Issuer Name	Country	Sector	Market Cap (~ USD Mn)	% Equity
Health Catalyst Inc	United States	Health Care	2,390	1.8
Itron Inc	United States	Information Technology	4,303	1.6
Trainline PLC	United Kingdom	Consumer Discretionary	1,936	1.3
Genus Plc	United Kingdom	Health Care	4,676	1.3
Shake Shack Inc	United States	Consumer Discretionary	3,950	1.1
Livent Corp	United States	Materials	2,860	1.0
Land Mark Optoelectronics	Taiwan	Information Technology	838	0.6
Wingstop Inc	United States	Consumer Discretionary	4,243	0.6
<b>REVOLUTION Medicines</b>	United States	Health Care	2,197	0.5
Hannon Armstrong Sus	United States	Financials	3,871	0.4
Total of Top 10 Small Caps	·			10.2

Disclaimer: Past Performance may or may not be sustained in future. The information provided relate to the underlying fund – Wellington Global Innovation Fund. 29 Source: Wellington Management – May 2021

## **Sector and Regional Distribution**





The information provided relate to the underlying fund – Wellington Global Innovation Fund. Data as of May 2021. Totals may not add up to 100% due to rounding. Sector allocations and regional distribution will change as per the discretion of the underlying fund manager. Source: Wellington Management.

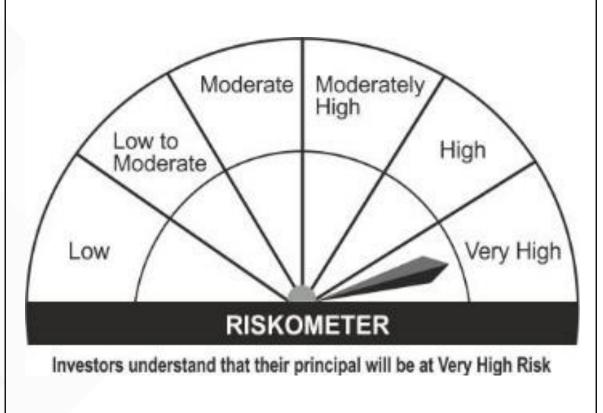
# Kotak Global Innovation Fund of Fund – Scheme Features



Name of the Scheme	Kotak Global Innovation Fund of Fund
Type of Scheme	An open-ended fund of fund investing in units of Wellington Global Innovation Fund or any other similar overseas mutual fund schemes/ETFs.
Domicile of the Feeder Fund	Luxembourg
Plans/Options	Kotak Global Innovation FOF – Regular Plan & Kotak Global Innovation FOF – Direct Plan; Options: Growth, Payout of Income Distribution cum capital withdrawal (IDCW) & Reinvestment of Income Distribution cum capital withdrawal (IDCW)
Minimum Application Amount	Rs. 5000/- and in multiples of Re. 1 for purchases and of Re. 0.01 for switches
Minimum Additional Application Amount	Rs. 1000/- and in multiples of Re. 1 for purchases and of Re. 0.01 for switches
Payout date	T+6 days
TER – Regular	2.25%
Load Structure	Entry Load: Exit Load: For redemptions / switch outs (including SIP/STP) within 1 year from the date of allotment of units, irrespective of the amount of investment – 1% For redemptions / switch outs (including SIP/STP) after 1 year from the date of allotment of units, irrespective of the amount of investment – NIL
Fund Manager	Mr. Arjun Khanna
Benchmark Index	MSCI All Country World Index TRI
SIP/STP	SIP and STP are available
Taxation     Debt Scheme Taxation	

# **Product Labelling**





#### KOTAK GLOBAL INNOVATION FUND OF FUND

This product is suitable for investors who are seeking\*:

- Long term capital growth
- Investment in units of Wellington Global Innovation Fund or any other similar overseas mutual fund schemes/ETFs.

\*Investors should consult their financial advisors if in doubt about whether the product is suitable for them

The product labelling assigned during the New Fund Offer is based on internal assessment of the Scheme Characteristics or the model portfolio and same may vary post NFO when actual investments are made.

Disclaimer. Mutual Fund investments are subject to market risks, read all scheme related documents carefully.

# Disclaimer



Mutual Fund investments are subject to market risks, read all scheme related documents carefully.

The information contained in this document is extracted from different public sources. All reasonable care has been taken to ensure that the information contained herein is not misleading or untrue at the time of publication. This is for the information of the person to whom it is provided without any liability whatsoever on the part of Kotak Mahindra Asset Management Co Ltd, Kotak Mahindra Trustee Company Limited or any associated companies or any employee, directors thereof. We are not soliciting any action based on this material and is for general information only.

These materials are not intended for distribution to or use by any person in any jurisdiction where such distribution would be contrary to local law or regulation. The distribution of this document in certain jurisdictions may be restricted or totally prohibited and accordingly, persons who come into possession of this document are required to inform themselves about, and to observe, any such restrictions.



# Thank You